

# Andor Newton SO Series Direct Detection Spectroscopy

#### **Key Specifications**

- ✓ 1024 x 255 or 2048 x 512 matrix
- ✓ Peak QE up to 95% (soft X-ray region)
- ✓ TE-cooling down to -100°C
- ✓ Spectral rates up to 1,612 sps
- ✓ Plug-and-Play USB 2.0
- ✓ LabVIEW and EPICS compatibility

### **Key Applications**

- ✓ VUV/EUV/XUV spectroscopy
- X-ray plasma diagnostics
- ✓ X-ray Fluorescence (XRF)
- ✓ X-ray Diffraction (XRD)
- ✓ X-ray source characterization
- High Harmonic Generation (HHG)



## andor.oxinst.com

## Introducing Newton SO

## High Resolution, High Sensitivity and High Dynamic Range 'Direct' Detection



Andor's Newton series offers outstanding sensitivity performance through a combination of > 95% QE **back-illuminated** sensors, low noise readout electronics and industry-leading, maintenance-free **deep TE-cooling down to -100°C**. It features a 1024 x 255 (26  $\mu$ m pixel) and a 2048 x 512 (13.5  $\mu$ m pixel) matrix options optimised for **high dynamic range & high speed** and **high spatial resolution** spectroscopy in the VUV and soft X-ray range.

A convenient 16-point, knife-edge sealed 6" rotatable CF-152 flange provides a **robust** and highly effective seal to any compatible vacuum chamber interface. The Newton SO platform also

offers a USB 2.0 interface and LabVIEW or EPICS compatibility for **seamless integration** into complex setups.

## Features & Benefits

Feature	Benefit
Open-front end •1	DN100CF / 6" CF / CF-152 flange and knife-edge sealing provided as standard for direct interfacing to vacuum chambers.
1024 x 255 and 2048 x 512 sensor options	Choice of high acquisition speed and dynamic range or high resolution.
26 x 26 and 13.5 x 13.5 μm pixel size options	Ideal balance of dynamic range and resolution.
Peak QE up to 95%	High photon collection efficiency for maximising signal-to noise ratios. 'Enhanced' process back-illuminated sensor options for increased QE in the soft X-ray range.
Thermo-electric cooling down to -100°C	Efficiently minimizes dark current noise for acquisitions requiring longer sensor exposure time, obtain better signal-to-noise ratios faster.
Low noise readout down to 2.5 e <sup>-</sup>	Intelligent low-noise electronics offer the most 'silent' system noise.
Up to 3 MHz pixel readout speed	Slow readout for low noise and best SNR performance, faster speed for studying dynamic processes.
Cropped sensor mode	Specialized acquisition mode for continuous imaging with fast temporal resolution, spectral rates up to 1,600 sps.
USB 2.0 interface	Built-in robust plug and play interface as standard.
Enhanced baseline clamp	Slower readout for lowest noise, faster speeds for more rapid readout and focusing.
Software Development Kit (SDK)	Ease of control integration into complex setups: MATLAB, LabVIEW, Visual Basic, C/C++ or Linux.
Integrated in EPICS	Seamless integration and operation at EPICS-based particle accelerators.
Filter and filter holder options	Accommodate beryllium (or aluminium) windows with thickness down to 200 $\mu m$ for removal of unwanted lower energy radiations.
Open front to standalone converter options	Provides maximum flexibility – camera can attach directly to a vacuum chamber or be used as standalone with a beryllium filter.

## **Technical Data**

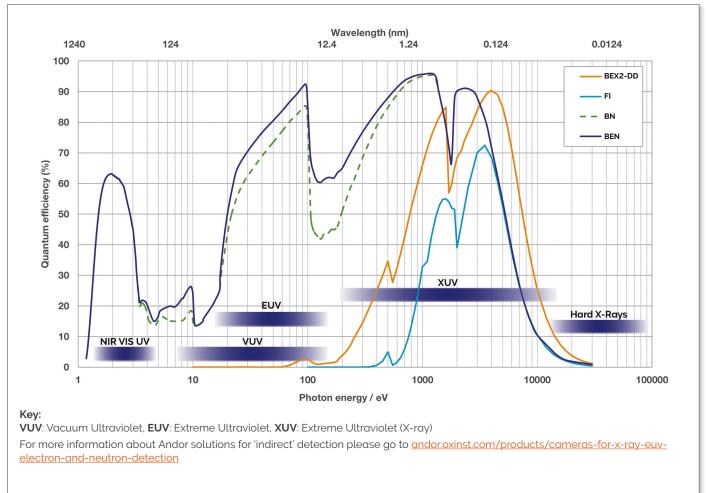
### System Specifications •2

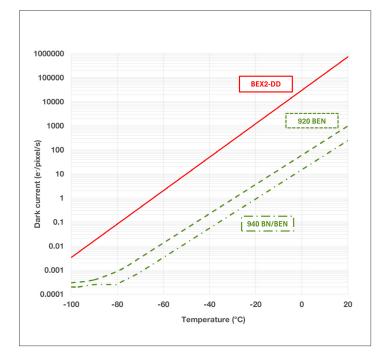
Model number	DO920P	DO920P-BEX2-DD	DO940P
Sensor options	• BEN: Back-Illuminated CCD, enhanced process, uncoated	• BEX2-DD: Back-Illuminated, Deep-Depletion CCD with anti-fringing, extended range dual AR coating	<ul> <li>BN: Back-Illuminated CCD, uncoated</li> <li>BEN: Back-Illuminated CCD, enhanced process, uncoated</li> </ul>
Active pixels •3	1024 x 255	1024 x 256	2048 × 512
Pixel size	26 x 26 µm	26 x 26 µm	13.5 x 13.5 µm
Image area	26.7 x 6.7 mm with 100% fill factor	26.7 x 6.7 mm with 100% fill factor	27.6 x 6.9 mm with 100% fill factor
Max spectra per second #4	273 (full vertical bin) 1,612 (Crop mode - 20 rows)	272 (full vertical bin) 1,587 (Crop mode - 20 rows)	122 (full vertical bin) 943 (Crop mode - 20 rows)
Minimum temperatures ⁵ Air cooled Coolant recirculator Coolant chiller, coolant @ 10°C, 0.75 l/min	-80°C -95°C -100°C		
Blemish specifications		supplier. Camera blemishes as def earning/view/article/ccd-blemishes-c	

## Advanced Specifications •2

	DO920P	DO920P-BEX2-DD	DOS	40P
Peak QE •6		>95% (BN/BEN), >90% (BEX2-D	)D)	
Active area well depth (typical)	400,000 e-	650,000 e-	BN/BEN:	100,000 e-
Register well depth Standard mode High sensitivity mode High-capacity mode	1,000,000 e- - -	1,000,000 e- -		- 000 e-
Pixel readout rate		3, 1 and 0.05 MHz		
Read noise/ e <sup>-</sup> , typical (maximum) <sup>•7</sup> 0.05 MHz 1 MHz 3 MHz	Standard mode 4 (8) 12 (18) 20 (30)	Standard mode 4 (8) 12 (15) 15 (30)	High sensitivity 2.5 (4) 7 (12) 11 (15)	High capacity 9 (12) 27 (32) 40 (56)
Dark current, e <sup>-</sup> /pixel/sec • <sup>8</sup> @ -100°C	<b>BEN</b> : 0.0003	0.003	BN/BEN	1: 0.0002
Linearity •9		Better than 99%		
Digitization		16 bit (all speeds)		
Mounting flange	DN100CF / 6" CF / CF-152			
Maximum bakeout temperature	+55°C			
Vacuum compatibility		>10 <sup>-8</sup> millibar		

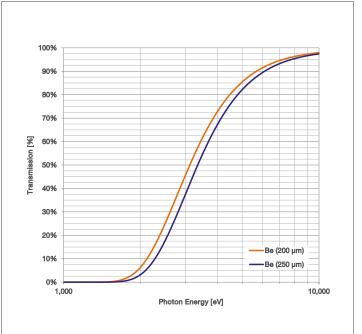
## Quantum Efficiency Curves.





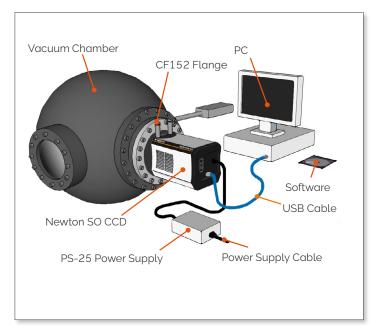
### Dark Current Performance

## Beryllium Window Transmission

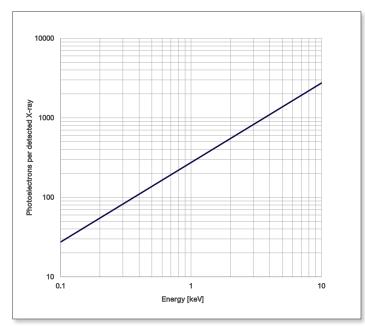


4

## Typical Set-up



## Photoelectrons v Incident X-rays



### **Best Practice Guidelines**

#### Condensation

- It is strongly advised that the camera should not be used in a condensing atmosphere.
- If used in a condensing atmosphere the sensor MUST be protected and the use of a cold finger is strongly recommended.

#### **Contamination & Damage**

- When not in use, the sensor chamber should be covered and sealed.
- Due to the exposed nature of the sensor, extreme care should be taken with the camera, as damage can easily occur through mishandling or by contamination.
- If the sensor becomes contaminated, due to accident or misuse, please contact Andor immediately for advice on cleaning.

#### Vacuum Operations

- Ensure that the vacuum environment to which the camera is fitted is free of water vapour and other contaminants.
- Care should also be taken to control pressure change, as sudden pressure changes can potentially cause damage to the sensor assembly.

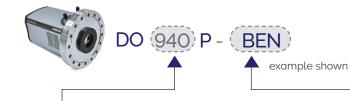
## Vacuum Units Equivalences

	Pressure Range			
Vacuum Regime	mBar	bar	pascal (Pa)	Torr
Atmospheric pressure	1.013x10 <sup>+3</sup>	1.013	1.013x10 <sup>+5</sup>	7.6x10 <sup>+2</sup>
High vacuum	1×10 <sup>-3</sup> to 1×10 <sup>-9</sup>	1x10 <sup>-6</sup> to 1x10 <sup>-12</sup>	1x10 <sup>-1</sup> to 1x10 <sup>-7</sup>	7.5x10 <sup>-4</sup> to 7.5x10 <sup>-10</sup>
Ultra-high vacuum	1x10 <sup>-9</sup> to 1x10 <sup>-12</sup>	1x10 <sup>-12</sup> to 1x10 <sup>-15</sup>	1x10 <sup>-7</sup> to 1x10 <sup>-10</sup>	7.5x10 <sup>-10</sup> to 7.5x10 <sup>-13</sup>
Extremely high vacuum	<1x10 <sup>-12</sup>	<1×10 <sup>-15</sup>	<1x10 <sup>-10</sup>	<1×10 <sup>-13</sup>



Please refer to the Andor Technical Note: <u>Open-front camera flanges</u> for further details.

## Creating The Optimum Product for You



Step 1.	Choose the sensor array size		
<b></b> 1	Description	Code	
	1024 x 256 (255) array	920	
Array Size	2048 x 512 array	940	

#### Step 2. Choose the sensor type option

	Description	Code
	Back Illuminated CCD, no AR coating	BN
Sensor Type	Back-illuminated CCD, no AR coating, enhanced soft X-Ray QE	BEN
	Back-Illuminated, Deep-Depletion CCD with fringe suppression and extended range dual AR coating (920 only)	BEX2-DD

Step 3.	Select the required accessories and adapters	
	Description	Order Code
Accessories & Adapters	Re-circulator for enhanced cooling performance	XW-RECR
	Oasis 160 Ultra compact chiller unit	ACC-XW-CHIL-160
	6 mm tubing options for ACC-XW-CHIL-160 (2x2.5 m or 2x5 m lengths)	ACC-6MM-TUBING-2X2.5/ ACC-6MM-TUBING-2X5M
	USB Extender: Icron USB 2.0 Ranger 2201 (100 m) - EU/UK/US	ACC-USBX-EU ACC-USBX-UK ACC-USBX-US
	Copper gasket for DN100CF / 6" CF open-front camera knife-edge vacuum seal	ACC-FLG-SO-GSKT-CU

Step 4.	Select the required software
	The Newton SO requires at least one of the following software options: Solis for Spectroscopy A 32-bit and fully 64-bit enabled application for Windows (8.1, 10 and 11) offering rich functionality for data acquisition and processing. AndorBasic provides macro language control of data acquisition, processing, display and export. (Control of Andor Kymera and Shamrock spectrographs and a very wide range of 3rd party spectrographs is also available).
Software	Andor SDK3 A software development kit that allows you to control the Andor range of cameras from your own application. Available as 32/64-bit libraries for Windows (8.1, 10 and 11) and Linux. Compatible with C/C++, C#, Delphi, VB.NET, LabVIEW, MATLAB and Python. See <u>andor.oxinst.com/third-party-software-matrix</u>

#### Have you found what you are looking for?

Need a wider field of view? Andor's iKon-L SO 936 boasts a 27.6 x 27.6 mm active image area for direct X-ray detection.

Need to detect harder X-rays? Andor offers a range of indirect detection cameras (HF range) that are compatible with industrystandard scintillators.

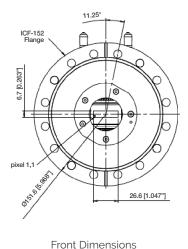
Need a specific mounting? Contact our experienced design team so we can make the perfect fit.

Need a customized version? Please contact us to discuss our Customer Special Request options.

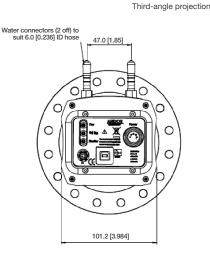


## **Mechanical Drawings**

Dimensions in mm [inches]



Botation index block



**Rear View** 

Weight: 4.9 kg [10 lb 12 oz]

## Connecting to the Newton

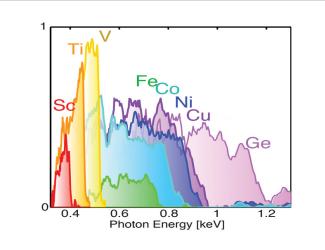
#### **Camera Control** Connector type: USB 2.0

TTL / Logic

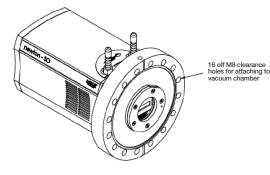
Connector type: SMB, provided with SMB - BNC cable Fire (Output), External Trigger (Input), Shutter (Output)

I<sup>2</sup>C connector Compatible with Fischer SC102A054-130 Shutter (TTL), I<sup>2</sup>C Clock, I<sup>2</sup>C Data, +5 Vdc, Ground

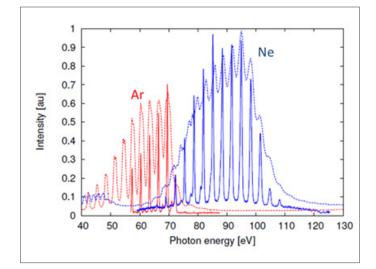
Minimum cable clearance required at bottom of camera 100 mm



Coherent keV Supercontinuum for Broad Element-Specificity. Courtesy of Dr. Daniil Kartashov Photonics Institute, Vienna University of Technology, Austria.



Mounting hole locations



HHG spectra from neon and argon gas, recorded with an H+P XUV spectrometer (solid lines). Thin metal foils were used for spectral filtering (200 nm aluminium foil for the argon measurement, 200 nm zirconium foil for the neon measurement). *Courtesy of Dr. Jens Rauschenberge, Paul Scherrer Institut, Switzerland.* 

7



## Order Today

At Andor we are committed to finding the correct solution for you. With a dedicated team of technical advisors, we are able to offer you one-to-one guidance and technical support on all Andor products. For a full listing of our local sales offices, please see: andor.oxinst.com/contact

## Our regional headquarters are: **Europe**

Belfast, Northern Ireland Phone +44 (28) 9023 7126 Fax +44 (28) 9031 0792

#### **North America**

Concord, MA, USA Phone +1 (860) 290 9211 Fax +1 (860) 290 9566

#### Items shipped with your camera:

- 1 x 2 m SMB-BNC connection cable
- 1 x 3 m USB 2.0 cable Type A to Type B
- 1 x PS-25 power supply with mains cable 1 x Electronic copy of user guides
- 1 x Individual system performance booklet
- 1 x Protective cover plate
- 4 x Fixing screws for cover plate •10

#### Minimum Computer Requirements:

- 3.0 GHz single core or 2.4 GHz dual or
- quad core processor 2 GB RAM
- 2 GB RAM 100 MD free
- 100 MB free hard disc to install software (at least 1 GB recommended for data spooling)
- USB 2.0 High Speed Host Controller capable of sustained rate of 40 MB/s
- Windows (8.1, 10 and 11) or Linux

#### **Operating & Storage Conditions**

- Operating temperature: 0°C to 30°C ambient
- Relative humidity: < 70% (non-condensing)</li>
- Storage temperature: -25°C to 50°C
  Maximum bakeout temperature: +55°C
- Power Requirements

#### 100 - 240 VAC, 50 - 60 Hz

Power consumption: 48 W max

#### Japan

Tokyo Phone +81 (3) 6744 4703 Fax +81 (3) 3446 8320

#### China

Beijing Phone +86 (10) 5884 7900 Fax +86 (10) 5884 7901

#### Footnotes: Specifications are subject to change without notice

- IMPORTANT: Due to the sensor being exposed to environments outside of Andor's control there is no warranty on the sensor. For full details of Andor's Warranty Policy please refer to our webpage at www.andor.com/contact\_us/support\_request/. For key information on handling precautions for SO/ HO open front end systems, please refer to the best practice guidelines on page 5. Note permanent damage can easily occur due to misuse.
- 2. Figures are typical unless otherwise stated.
- 3. Edge pixels may exhibit a partial response.
- 4. Based on a 920 camera with a horizontal pixel readout rate of 3 MHz, a vertical shift speed of 12.9 μs and in crop mode for 20 Rows. Achievable spectral rates will vary with selected trigger mode.
- 5. Stabilized cooling temperatures are given for slowest readout speed. Use of faster readout speeds (in order to achieve faster frame rates) may require a higher cooling temperature to be selected. Specified minimum air cooled temperature assumes ambient temperature of 25°C. Specified minimum temperature with coolant assumes coolant temperature of 10°C. All cooling performance can be compromised by the environment to which the sensor is exposed.
- 6. Quantum efficiency of the sensor at 20°C, as supplied by the sensor manufacturer.
- 7. Readout noise is for the entire system and is taken as a mean over the sensor area excluding any regions of blemishes. It is a combination of sensor readout noise and A/D noise.
- 8. Dark current measurement is averaged over the CCD area excluding any regions of blemishes.
- 9. Linearity is measured from a plot of counts vs exposure time under constant photon flux up to the saturation point of the system.
- saturation point of the system.
   10. Fixing screws for mounting the flange to a vacuum chamber are not included.

FM40523 EM991082 Window 11 Compatible

Windows is a registered trademark of Microsoft Corporation. LabVIEW is a registered trademark of National Instruments. MATLAB is a registered trademark of The MathWorks Inc.

