

Andor iDus InGaAs 1.7 µm Detector array for Spectroscopy

Key Specifications

- Operating wavelength 0.6 1.7 μm
- High detector sensitivity peak QE of 85%
- TE cooling down to -90 °C
- 25 µm pixel width option
- UltraVac[™] sustained vacuum integrity

Key Applications

- NIR Photoluminescence
- NIR Absorption-Transmission-
- Reflection Spectroscopy
 - 1064 nm Raman Spectroscopy



andor.oxinst.com

Introducing iDus InGaAs 1.7 µm

Andor's iDus InGaAs 1.7 array detector series provides the most optimized platform for Spectroscopy applications up to 1.7 µm. The TE-cooled, in-vacuum sensors reach cooling temperatures of -90°C where the best Signal-to-Noise ratio can be achieved. Indeed dark current will improve moderately below -90°C where scene black body radiation will dominate, while Quantum Efficiency of the sensor will be greatly impacted at these lower temperatures and lead to a lower Signal-to-Noise ratio.

Applications Guide	DU490-1.7	DU491-1.7	DU492-1.7
NIR Absorption-Transmission-Reflection Spectroscopy	0	0	•
NIR Photoluminescence	0	0	•
1064 nm Raman Spectroscopy	0	•	0

- o = Suitable
- = Optimum

Features and Benefits

Feature	Benefit
0.6 to 1.7 µm	Operating wavelength range
Peak QE of > 85%	High detector sensitivity
TE cooling to -90°C •1	Greatly minimised dark current from sensor without the inconvenience of $\mathrm{LN}_{\rm 2}$
UltraVac ^{™ •2}	Permanent vacuum integrity, critical for deep cooling and sensor performance
Single window design	Delivers maximum photon throughput
$25\mu m$ pixel width option	Ideal for high-resolution NIR spectroscopy
Simple USB 2.0 connection	USB plug and play – no controller box. Inputs & Outputs: External Trigger, Fire and Shutter TTL readily accessible. I ² C for the more adventurous user
Software selectable output amplifiers	Allows user to optimize operation with choice of High Dynamic Range (HDR) or High Sensitivity (HS) modes of operation
Minimum exposure time of 1.4 μs	Enables higher time-resolution and minimization of dark current contribution for applications with reasonable signal level
Integrated in EPICS	Platform is fully integrated into the EPICS control software

Key Specifications^{•3}

Model number	DU490A	DU491A	DU492A
Sensor options	512 pixels, 25 µm pitch	1024 pixels, 25 µm pitch	512 pixels, 50 µm pitch
Active pixels	512	1024	512
Pixel size	25 x 500	25 x 500	50 x 500
Cooler type		DU	
Wavelength range	600 nm - 1.7 μm		
Minimum exposure time •4	1.4 µs		
Minimum temperatures •5 Air cooled Coolant chiller, coolant @ 16°C , 0.75 l/min Coolant chiller, coolant @ 10°C, 0.75 l/min		-70°C -85°C -90°C	
Max spectra per second (100 kHz readout)	193	97	193
System window type	UV-grade fused silica, 'Broadband VUV-NIR', unwedged		
Digitization		16 bit	

Advanced Specifications^{•3}

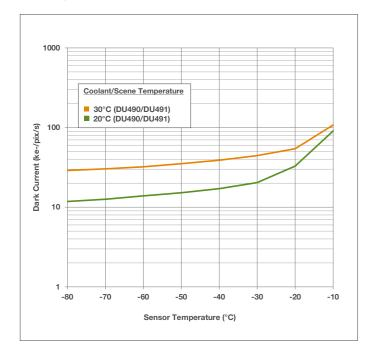
Model number	DU490A	DU491A	DU492A
Dark current ke ⁻ /pixel/sec @ max cooling •6	10.7	12.0	21.1
Pixel well depth (Me ⁻) • ⁷ High Dynamic Range mode High Sensitivity mode		170 5	
Read noise (e [.]) • ⁸ High Sensitivity mode High Dynamic Range mode		580 8150	
Sensitivity (e ⁻ /count) High Dynamic Range mode High Sensitivity mode		2800 90	
Blemishes •9	0	≤ 10	≤ 5
Linearity		Better than 99%	
Insertion delay from external trigger		2.95 μs ± 0.1 μs	

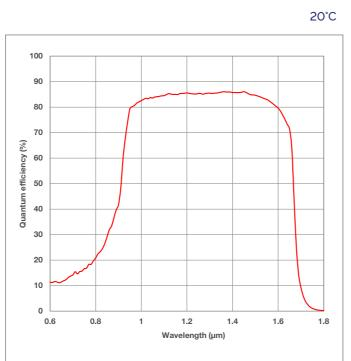
Introduction & Specifications | Technical Information & Ordering | Drawings

3

Technical Information

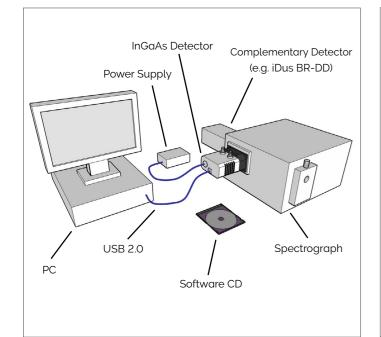
System Dark Current vs Temperature •10

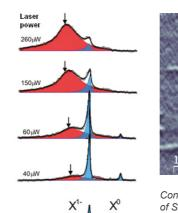





Quantum Efficiency Curve •11

Typical Setup





Typical Application



Conductivity behaviour study of Single Semiconductor Quantum Wires. Spectra acquired with an Andor 0.815 (eV) InGaAs array detector.

Photon Energy

1523

0.810

1532

1542

Courtesy of: Dr. Benito Alén, Instituto de Microelectrónica de Madrid, Spain.

Creating the Optimum Product for you

Step 1. C	Choose the sensor array size			
1		Descript	ion	Code
	example shown	25 µm x 500 µm, 5	12 pixel array	490
Array	DU (490) A-1.7	25 μm x 500 μm, 1024 pixel array		491
Size	Size DO (430) A-1.7	50 µm x 500 µm, 512 pixel array		492
Step 2.	Select an alternative camera window (optio	nal)		
Camera Window	The standard window has been selected to satisfy available. The alternative camera window code m select other window options please refer to the <u>Ca</u> Further detailed information on windows can be for <u>for your Camera</u> .	v most applications. Ho nust be specified at tim mera Windows Selecto	e of ordering. To vie o <mark>r Tool</mark> .	w and
Step 3.	Select the required accessories and adapte	ers		
	Description Coolant re-circulator for enhanced cooling p	orformanco	Order Code XW-RECR	
Accessories &	Oasis 160 Ultra Compact Chiller Un (tubing to be ordered separately)	nit	ACC-XW-CHIL-	160
Adapters	6 mm tubing options for ACC-XW-CHIL (2x2.5 m or 2x5m lengths)	-160	ACC-6MM-TUBING ACC-6MM-TUBING	-2X2.5/ -2X5M
	SR-750 Adapter Flange for InGaAs det	ector.	SR-ASZ-003	3
	Shutter Driver for NS25B Bistable Shutter (not needed f	or Kymera/Shamrock)	ACC-SD-VED2	24
	Bistable Shutter, Standalone (<u>not</u> needed for Kyn	nera/Shamrock)	ACC-SHT-NS2	5B
	Spectrograph Compatibility The InGaAs series is fully compatible with Andor's nm focal lengths). Kymera and Shamrock spectrog standard, gold or silver optics are available on requ control are available for a wide variety of 3 rd party Acton, Chromex/Bruker, Oriel/Newport, Photon De	raphs are supplied wit uest. Spectrograph mo spectrographs includir	h Al/MgF ₂ mirror co unting flanges and ng, McPherson, JY/H	atings as software Ioriba, PI/

4

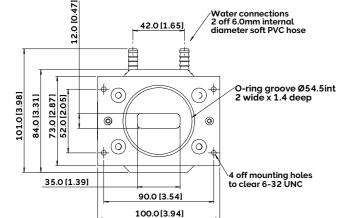
ftware options:

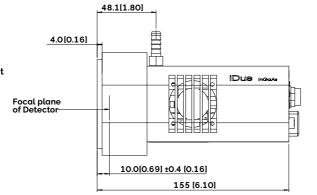
- n for Windows (8.1, 10 and 11) offering rich functionality asic provides macro language control of data acquisition,
- ctrographs and a very wide range of 3rd party pectrograph Compatibility.
- to control Andor sCMOS cameras from your own brary for Windows (8.1, 10 and 11) and Linux. Compatible
- e available for a variety of third party imaging packages. n/third-party-software-matrix

.

Product Drawings

Dimensions in mm [inches]

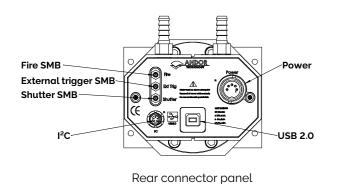




Third-angle projectior

= position of pixel 1,1

Weight: 2 kg [4 lb 8 oz]



1 off 1/4-20 UNC 22.4 [0.88] x 1/2 deep (mounting point) NOTE: There are 2x holes: 1x on top and 1x on the bottom of the camera head

Connecting to the InGaAs

Camera Control

Connector type: USB 2.0

TTL / Logic

Connector type: SMB. provided with SMB - BNC cable 1 = Fire (Output), 2 = External Trigger (Input), 3 = Shutter (Output)

I²C connector

Compatible with Fischer SC102A054-130 1 = Shutter (TTL), 2 = I²C Clock, 3 = I²C Data, 4 = +5 Vdc, 5 = Ground

Minimum cable clearance required at rear of camera

90 mm

Have you found what you are looking for?

Need extended NIR response?

The iDus InGaAs 2.2 µm series offers three array formats.

Need to work below 1 µm?

The iDus 401, 416 & 420 series offer Deep Depletion NIR optimized sensors.

Need a customized version?

Please contact us to discuss our Customer Special Request options.

The iDus InGaAs series combines seamlessly with Andor's research grade Kymera and Shamrock Czerny-Turner spectrographs. These instruments are available on request with gold or silver coated optics for optimized NIR operations.

Our Cameras for Spectroscopy

Spectroscopy-based diagnostics in the fields of Material Science, Chemistry, Life Science or Fundamental Physics & Optics rely on the capture and analysis of optical and chemical signatures with a high degree of precision.

Andor's range of detectors offer a wide range of sensitivity, time-resolution and sensor formats to best suit specific experimental conditions from UV to SWIR, nanosecond to hours time resolution, high photon flux to single photon with super dynamic range and resolution.

High Sensitivity & Dynamic Range



- ✓ Long exposure
- ✓ High sensitivity UV-SWIR
- Large pixel well depths
- High resolution matrix

iDus CCD & InGaAs | Newton CCD & EM

kHz Spectral Rates



- µs to ms time-resolution \checkmark
- ✓ High sensitivity down to single photon
- High resolution matrix

Newton CCD & EMCCD | iXon EMCCD | ZL41 Wave | Marana sCMOS



Introduction & Specifications | Technical Information & Ordering | Drawings

ns to µs Time-Resolution



- \checkmark Nanosecond gating
- \checkmark High sensitivity down to single photon
- On-head DDG with ps accuracy \checkmark

iStar CCD & sCMOS

Extended Multi-fibre Spectroscopy





- ~ Large area sensors
- \checkmark Ultrafast sCMOS and EMCCD options
- ✓ High sensitivity down to single photon

iKon-M CCD | iXon EMCCD | Zyla sCMOS | Marana sCMOS | iStar CCD & sCMOS

Learn more about our detector range here.





Order Today

Need more information? At Andor we are committed to finding the correct solution for you. With a dedicated team of technical advisors, we are able to offer you one-to-one guidance and technical support on all Andor products. For a full listing of our local sales offices, please see: andor.oxinst.com/contact

Our regional headquarters are:

Europe

Belfast, Northern Ireland Phone +44 (28) 9023 7126 Fax +44 (28) 9031 0792

North America

Concord, MA, USA Phone +1 (860) 290 9211 Fax +1 (860) 290 9566

Japan

Tokyo Phone +81 (3) 6744 4703 Fax +81 (3) 3446 8320

China

Beijing | Shanghai | Guangzhou Phone +86 (400) 678 0609 Fax +86 (10) 5884 7901

Items shipped with your camera:

- 1x 2 m BNC SMB conection cable 1x 3 m USB 2.0 cable Type A to Type B 1x Set of hex keys (7/64" & 3/32") 1x Power supply (PS-25) with mains cable 1x Individual system performance booklet
- Electronic copy of user guide and software (if ordered)

Minimum Computer Requirements: • 3.0 GHz single core or 2.4 GHz multi core processor

- 2 GB RAM
- 100 MB free hard disc to install software (at least 1 GB recommended for data spooling) • USB 2.0 High Speed Host Controller capable of
- sustained rate of 40 MB/s Windows (8.1. 10 and 11) or Linux

Operating and Storage Conditions

- Operating (air cooling): 0°C to 20°C ambient
- Operating (deep cooling): 0°C to 30°C ambient Relative Humidity: < 70% (non-condensing)
- Storage Temperature: -25°C to 50°C

Power Requirements • 100 - 240 VAC, 50 - 60 Hz

Footnotes: Specifications are subject to change without notice

- Typically obtainable at ambient temperature of 20°C, coolant chillers operating with 10°C coolant @0.75 l/min Assembled in a state-of-the-art facility, Andor's UltraVac™ vacuum process combines a permanent hermetic vacuum seal (no o-rings), with a stringent protocol and proprietary materials to minimize outgassing. Outgassing is the release of trapped gases that would otherwise degrade cooling performance and potentially cause sensor failure
- 3. Figures are typical unless otherwise stated.
- 4. The InGaAs sensor starts to 'open' to light up to approximately 1 µs before the rising edge of the Fire pulse. It then starts to 'close' to light up to 1 µs before the falling edge of Fire. This ensures that the camera is 100% responsive by the time the Fire pulse has risen and closed by the falling edge. These figures only need to be taken into account for extremely short exposures
- 5. The standard PS-25 power supply is suitable for air cooling and deep cooling. Measured at ambient temperature of 20°C
- 6. Measured using 16°C water and 16°C target/scene.
- At exposures below 20 µs, well depth will be reduced by approximately 1/3 of typical value stated. Noise is measured on a single pixel. 8.
- 9. Grade 1 sensor from supplier. For further information on blemish specifications refer to:
- 10. The coolant temperature is also representative of the scene temperature that the camera is exposed to during these measurements
- 11. Quantum efficiency of the sensor at 20°C as supplied by the sensor manufacturer.



Windows is a registered trademark of Microsoft Corporation. Labview is a registered trademark of National Instruments. Matlab is a registered trademark of The MathWorks Inc



SInGaAs17SS 0225 R1